# Standard and optional equipment

### Standard equipment

Turbocharged direct-injection 4,01 DEUTZ dieselengine with intercooler and 87 kW Precise response twin drive pedals Linde Load Control integrated in armrest Hydraulic suspension comfort-class seat with extensive range of adjustment Adjustable-angle steering wheel Low effort, responsive and virtually play-free hydrostatic steering with on-demand power assist High safety and stability thanks to Linde Torsion Support Variable displacement pump for driving and lifting to reduce High performance hydraulic filter concept, preserves maximum Width b3 = 2,400mm( H80/1100)

Control lights on display for engine oil pressure, engine over- Length I = 1,800 mm (H80/900), heating, parking brake, audible warning signal for engine and hydraulic oil temperature, blocked air intake filter and low fuel level

oil purity and extends life of all hydraulic components

Plenty of storage space Interior light Superelastic tyres

Standard mast

Lift height  $h3 = 3,550 \, \text{mm} (H50, H60)$ , Lift height h3 = 3,150 mm (H70, H80), Lift height h3 = 2,750 mm (H80/900, H80/1100)

Fork carriage

Width  $b3 = 1,800 \, \text{mm} (H50, H60, H70)$ Width  $b3 = 2,180 \, \text{mm} (H80, H80/900),$ 

Glare-free display including fuel gauge, hour meter and service Forks

Length  $I = 1,200 \, \text{mm} (H50 - H80)$ , Length I = 2,200 mm (H 80/1100)

# **Options**

sting steering column

ter, air suspension) and adjustments

Single drive pedal with direction selector positioned on armrest Swivel seat 17° Standard masts 3,550 to 8,850 mm lift (H 50,H 60) 3,150 to 8,850 mm lift (H70,H80) 2,750 to 8,850 mm lift (H80/900, H80/1100) Triplex masts (full free lift) available 09/2008 Several load backrests Several fork carriages Serveral fork lenghts One or two or three or four additional hydraulic circuits for all LFM (Linde Forkliftdata Management) mast types Overhead guard can be upgrated to full cabine with roof, front on display and rear screens and doors Wiper-washers for front, rear and roof screens

Roof blind, clipboard, additional interieur lighting, height-adju-

Seats providing additional comfort (lumbar support, seat hea-

Cab heater with integral pollen filter Air conditioning Radio with CD/MP3/SD-cards and speakers Truck lighting, work lights Audible reversing alarm, flashing bacon and rotating bacon RTA (Road Traffic Association) Several Mirrors Several tyres Integral diesel particle filter with charge status indicator Custom paintwork Foundry version

Other options available on request



50 years of permanent optimisation of the original Linde

hydraulic system are combined with a robust industrial diesel

engine with 87 kW output. The result is absolute reliability.

pumps for driving and lifting is designed for rugged applica-

tions. But more than that, it even makes working easier. The

3-way decoupling of the driver's cab, chassis and engine reli-

Effective and costefficient at work: The original Linde hydrostatic

drive cost does away with gearshift, clutch, differential and

drum brakes. As a result, servicing costs are low, truck uptime

The power unit with two maintenance-free displacement

Linde Material Handling

ably reduces oscillation and vibration.

is high and productivity is enhanced.

Reliability

Productivity

### Safety

With loads weighing up to 8,000 kg, safety takes first priority. The Linde Torsion Support proves very advantageous when swaying loads and dynamic forces have to be contended with. Up to 30% less mast distorsion can be realised. An enormous advantage, even on higher liftheights.

#### Performance

A truck designed to take care of the really tough tasks. Advanced engine and drive technology combined with the original Linde Load Control enables the operator to use the truck's vast potential to maximise productivity. Comfortable and precise fingertip control of all mast functions.

#### Comfort

Man and machine are perfectly interfaced on these highcapacity forklifts. Designed to the most advanced ergonomic standards. An increased driver's cab with automobile-class ambience, comfortable seats with adjustable armrest up to pneumatic suspension: basics to fast, stress-free working.

## Features

#### Original Linde hydrostatic drive

- → Responsive, smooth and precise driving
- → No clutch, differential or drum brakes; hydrostatic drive assumes function of service brake
- ightarrow Robust drive system, well proven in severest duty
- → Low maintenance costs and long life



#### Linde twin drive pedals

- → Quick change of forward/reverse direction without changing feet on pedals
- → Short pedal stroke
- → No leg fatigue
- → Increased productivity

### Linde Load Control

- → Accurate, safe load handling
- → Effortless fingertip control of all mast functions
- → Traction and lift functions completely separate



#### Linde operator compartment

- → Designed to advanced ergonomic
- equivalent legroom → Excellent visibility of load and
- sections and increased cabin width → Cushioned drive unit and driver's

### High-economy engine technology

- → Industrial DEUTZ Diesel engine incorporating most advanced technology
- → High torque
- → Low fuel consumption
- → Low engine-out emissions

#### Linde Truck Control

- → Reliable electronic controller
- → High dependability resulting from redundant monitoring systems
- → Automatic control of engine speed as function of load
- → Casing totally enclosed for protection from dust and dirt



#### Linde Torsion Support

- → Reduction of mast distorsion up to ca. 30% thanks to Linde Torsion Support
- → Minimized loading and wear of truck frame and mast
- → Safety bonus: Lever action makes possible significantly increased residual capacity at high lifts




- standards → Spacious cab with automobile
- surroundings due to slim-line mast
- cab reduces road shocks




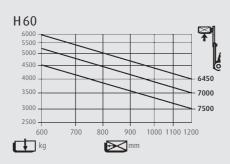
**Linde Material Handling GmbH,** Postfach 10 0136, 63701 Aschaffenburg, Germany Phone +49.60 21.99-0, Fax +49.60 21.99-15 70, www.linde-mh.com, info@linde-mh.de

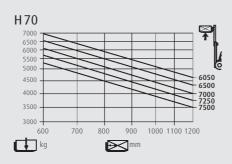
# Technical data\*

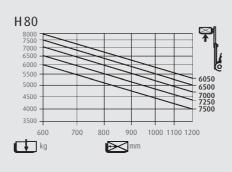
	1.1	Manufacturer		LINDE	LINDE	LINDE	LINDE	LINDE	LINDE
	1.2	Model designation		H 50 D	H 60 D	H70D	H 80 D	H 80 D/900	H 80 D/1100 <sup>6)</sup>
tics	1.3	Power unit: battery, petrol, LP gas, mains power		Diesel	Diesel	Diesel	Diesel	Diesel	Diesel
teris	1.4	Operation: pedestrian, stand-on, seated, order picker		Seated	Seated	Seated	Seated	Seated	Seated
Characteristics	1.5	Load capacity	Q (t)	5.0	6.0	7.0	8.0	8.0	8.0
Ë	1.6	Load centre	c (mm)	600	600	600	600	900	1100
	1.8	Axle centre to fork face	x (mm)	630	630	640	640	670	670
	1.9	Wheelbase	y (mm)	2160	2160	2160	2160	2510	2810
<del> </del>	2.1	Service weight	kg	9902	10181	11431	12276	14046	14826
Weight	2.2	Axle load with load, front/rear	kg	12594/2308	14215/1966	16127/2304	17714/2562	19752/2294	20514/2312
>	2.3	Axle load without load, front/rear	kg	4747/5156	4798/5383	5109/6322	5121/7155	6748/7298	7475/7352
S	3.1	Tyres, front/rear (SE = CS superelastic, L = pneumatic)		SE	SE	SE-Zw	SE-Zw	SE-Zw	SE-Zw
tyres	3.2	Tyre size, front		300-15-SC15 <sup>2)</sup>	355/65-15-SC15 <sup>2)</sup>	8.25-15-SC15 <sup>2)</sup>	8.25-15-SC15 <sup>2)</sup>	8.25-15-SC15 <sup>2)</sup>	300-15-SC15 <sup>2)</sup>
and	3.3	Tyre size, rear		8.25-15-SC15 <sup>2)</sup>	8.25-15-SC15 <sup>2)</sup>	8.25-15-SC15 <sup>2)</sup>	300-15-SC15 <sup>2)</sup>	300-15-SC15 <sup>2)</sup>	300-15-SC15 <sup>2)</sup>
els 3	3.5	Wheels, rumber front/rear (x = driven)		2x/2	2x/2	4x/2	4x/2	4x/2	4x/2
Wheels	3.6	Track width, front	b10 (mm)	15944)	15944)	1742 4)	1742 4)	1742 4)	1752 4)
>	3.7	Track width, rear	b11 (mm)	1600	1600	1600	1550	1550	1550
	4.1	Mast/fork carriage tilt, forward / backward	α/β (°)	5.0/9.0	5.0/9.0	5.0/9.0	5.0/9.0	5.0/9.0	5.0/9.0
	4.2	Height of mast, lowered	h1 (mm)	2735 1)5)	2736 ¹)5)	2738 <sup>1)5)</sup>	2738 <sup>1)5)</sup>	2736 <sup>1)5)</sup>	2738 1)5)
	4.3	Free lift	h2 (mm)	150	150	150	150	150	150
	4.4	Lift	h3 (mm)	3550¹)	3550 ¹)	3150¹)	3150¹)	2750 ¹)	2750 ¹)
	4.5	Height of mast, extended	h4 (mm)	4445 1)	4445 1)	4250 1)	4250 1)	4145 1)	4150 ¹)
	4.7	Height of overhead guard (cabin)	h6 (mm)	2746	2746	2745	2747	2746	2747
	4.8	Height of seat/stand-on plattform	h7 (mm)	1503	1503	1503	1504	1503	1505
	4.12	Towing coupling height	h10 (mm)	847	846	841	845	845	844
S	4.19	Overall length		4639	4639	4649	4649	5629	5929
Dimensions	4.20	Length to fork face	l2 (mm)	3439	3439	3449	3449	3829	4129
men	4.21	Overall width	b1/b2 (mm)	1864	1891	2232/2252	2232	2232	2299
Ö	4.22	Fork dimensions	s/e/l (mm)	60 x 130 x 1200	60 x 130 x 1200	70 x 150 x 1200	70 x 150 x 1200	70 x 200 x 1800	70 x 200 x 2200
	4.23	Fork carriage to DIN 15173, class/form A, B		4A	4A	4A	4A	4A	4A
	4.24	Width of fork carriage	b3 (mm)	1800	1800	1800	2180	2180	2180
	4.31	Ground clearance, mast	m1 (mm)	201	204	207	204	201	208
	4.32	Gound clearance, centre of wheelbase	m2 (mm)	247	249	249	249	248	250
	4.33	Aisle width with pallets 1200 x 1000 across forks	Ast (mm)	4890	4890	4900	4900	5215	5505
	4.34	Aisle width with pallets 800 x 1200 along forks	Ast (mm)	5090	5090	5100	5100	5415	5705
	4.35	Turning radius	Wa (mm)	3060	3060	3060	3060	3345	3635
	4.36	Min. turning radius, front axle	b13 (mm)	975	975	975	975	975	975
	5.1	Travel speed, with/without load	km/h	22/22	22/22	22/22	22/22	22/22	22/22
	5.2	Lifting speed, with/without load	m/s	0.57/0.58	0.57/0.58	0.46/0.54	0.46/0.54	0.46/0.54	0.46/0.54
nce	5.3	Lowering speed, with/without load	m/s	0.53/0.56	0.53/0.56	0.53/0.56	0.53/0.56	0.53/0.56	0.53/0.56
Performance	5.5	Tractive force with/without load	N	34951/34951	37564/36485	44968/39311	44968/38808	50220/50220	54549/54544
erfc	5.7	Climbing ability, with/without load	0/0	22/31	22/31	23/29	20/27	21/32	23/34
4	5.9	Acceleration time, with/without load	S	4.6/4.2	5.1/4.6	5.6/5.0	6.1/5.2	6.1/5.2	6.5/5.6
	5.10	Service brake		hydrostatic	hydrostatic	hydrostatic	hydrostatic	hydrostatic	hydrostatic
	7.1	Manufacturer of engine / type		Deutz TCD 2012 L04-2V	Deutz TCD 2012 L04–2V	Deutz TCD 2012 L04-2V	Deutz TCD 2012 L04-2V	Deutz TCD 2012 L04-2V	Deutz TCD 2012 L04-2V
пе	7.2	Engine rated power to ISO 1585	kW	87	87	87	87	87	87
engine	7.3	Rated rpm	min-1	2200	2200	2200	2200	2200	2200
IC-e	7.4	Number of cylinders/Displac. ccm	cm3	4/4000	4/4000	4/4000	4/4000	4/4000	4/4000
	7.5	Fuel consumption to VDI	I/h, kg/h	-	-	-	-	-	-
	8.1	Type of drive control		hydrostat. transmission	hydrostat. transmission	hydrostat. transmission	hydrostat. transmission	hydrostat. transmission	hydrostat. transmission
رم	8.2	Working pressure for attachments	bar	265	265	265	265	265	265
Others	8.3	Oil quantity for attachments	I/min	70	70	70	70	70	70
10	8.4	Mean noise level at driver' ear	dB(A)	76	76	76	76	76	76
	8.5	Towing coupling, design/type		similar to DIN 15170-H	similar to DIN 15170-H	similar to DIN 15170-H	similar to DIN 15170-H	similar to DIN 15170-H	similar to DIN 15170-H
	* Provision  1) For alte 2) Further	onal data 4) 17 ernative mast refer to table page 3 5) W	748 mm with twin tyres 8.25 ith 150 mm free lift vailable from 07/2008						

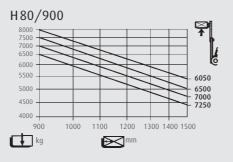






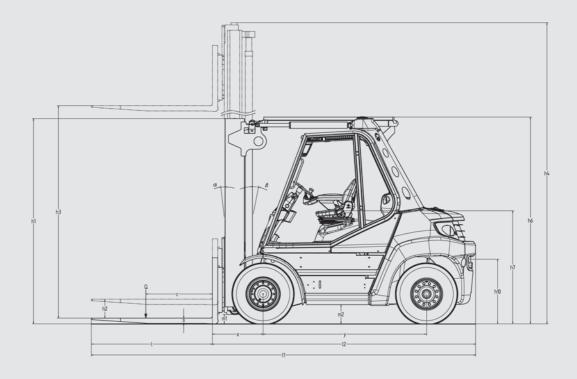


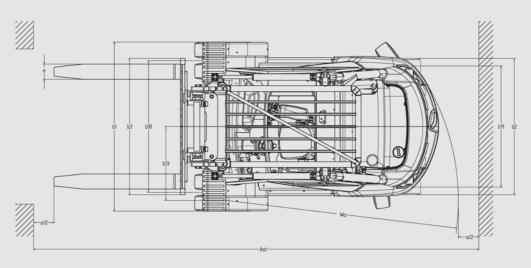






Carrying capacity diagrams valid with SE-tyres.





Safety distance a = 200 mm

Overall and lift heights H50, H60 (in mm)									
Lift	h3	3550	4150	4550	5250	6050			
Overall heights, forks lowered (with 150 mm freelift-Standard)	h1 #	2730	3030	3230	3580	3980			
Overall heights at max. lift with 4 rollers fork carriage	h4	4440	5040	5440	6140	6940			
Overall heights at max. lift with 6/8 rollers fork carriage	h4	4640	5240	5640	6340	7140			

Overall and lift heights H70, H80 (in mm)									
Lift	h3	3150	3750	4150	4850	5650			
Overall heights, forks lowered (with 150 mm freelift-Standard)	h1 #	2730	3030	3230	3580	3980			
Overall heights at max. lift with 4 rollers fork carriage	h4	4240	4840	5240	5940	6740			
Overall heights at max. lift with 8 rollers fork carriage	h4	4540	5140	5540	6240	7040			

Overall and lift heights H80/900, H80/1100 (in mm)									
Lift	h3	2750	3350	3750	4450	5250			
Overall heights, forks lowered (with 150 mm freelift-Standard)	h1 #	2730	3030	3230	3580	3980			
Overall heights at max. lift with 8 rollers fork carriage	h4	4140	4740	5140	5840	6640			